

Cannabis Analytics and Research Specialists

WSLCB License # 0003 | 14797 NE 95th St, Redmond, WA 98052 | (206) 743-8843 | info@conflabs.com Certified For: Cannabinoids | Microbiologicals | Mycotoxins | Foreign Matter | Moisture | Terpenes | Residual Solvents | Pesticides

Research and Development Certificate of Analysis

Official Test Results for Laboratory Sample # 7050883

Origination: Rainier Valley Hemp Company UBI#: Inventory #: 20200512RB002

Strain: CBD Powder License #: **OA #:** 20200512RB002

Harvest Date: Unknown Type: Isolate

Address: 732 14th AVE NE **Date of Receipt:** 2020-05-12 Approved By: N. Mosely, CEO

> Seattle, WA 98122 **Date of Testing:** 2020-05-15 S. Stevens, LDR



PASS/FAIL

Foreign Matter+Seeds PASS

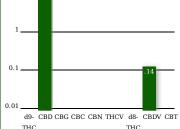
Mycotoxins NE

Pesticides PASS

Residual Solvents NE

Chemical Profile (units in percent by weight)

Care and the control of the control							
THC	max	CBD max					
NE raw sui		96 raw sum: 96					
14 54.		raw sam: so					
THCA	ND	d9-THC	ND				
CBDA	ND	CBD	96				
CBGA	ND	CBG	ND				
CBC	ND	CBN	ND				
THCVA	ND	THCV	ND				
CBDVA	ND	CBDV	0.14				
CBT	ND	d8-THC	ND	Terp total:			
Total Cannabinoids (raw sum): 96							



100

10

Shelf Stability

Loss-On-Drying NE Water Activity: NE

Terpene Fingerprint (units in percent by weight)

TERPENES NOT EXAMINED

These testing results are certified by scientific examination of a single sample provided by the Producer/Processor. Confidence Analytics and its agents did not observe or participate in the sample selection process, and cannot confirm the authenticity of the sample or its representativeness of the associated lot/batch. The sample, as received, was homogenized before subsamples were drawn for specific analyses. This report is supplemental to any other reports with the same analytic sample number.







Cannabis Analytics and Research Specialists

WSLCB License # 0003 | 14797 NE 95th St, Redmond, WA 98052 | (206) 743-8843 | info@conflabs.com Certified For: Cannabinoids | Microbiologicals | Mycotoxins | Foreign Matter | Moisture | Terpenes | Residual Solvents | Pesticides

Research and Development Certificate of Analysis

Official Test Results for Laboratory Sample # 7050883

Origination: Rainier Valley Hemp Company UBI #: Inventory #: 20200512RB002

Strain: CBD Powder **License #: QA #:** 20200512RB002

Type: Isolate Harvest Date: Unknown

Address: 732 14th AVE NE Date of Receipt: 2020-05-12 Approved By: N. Mosely, CEO

Seattle, WA 98122 Date of Testing: 2020-05-15 S. Stevens, LDR



Quantitative Impurities Report

Concentrations of analytes used to determine pass/fail status of individual tests.

* Greater than lower limit of detection (>LLOD) and less than lower limit of quantification (<LLOQ). Applies to instances when the analyte has been detected and positively identified, but the concentration is lower than we can accurately quantify. Literally: signal to noise ratio greater than 3 and signal less than calibration. LLOD is ~0.001 ppm for most analytes, LLOQ is ~0.01 for most analytes. Number shown is lower end of calibration (LLOQ).

** Greater than upper limit of quantification (>ULOQ). Applies to instances when the analyte concentration in the sample is greater than we can accurately measure without additional testing. Number shown is upper end of calibration (ULOQ).

Findings

ALKANES NOT EXAMINED

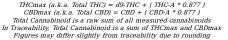
SOLVENT IMPURITIES NOT EXAMINED

ALCOHOLS NOT EXAMINED

MYCOTOXINS NOT EXAMINED

MICROBIOLOGICALS NOT EXAMINED

These testing results are certified by scientific examination of a single sample provided by the Producer/Processor. Confidence Analytics and its agents did not observe or participate in the sample selection process, and cannot confirm the authenticity of the sample or its representativeness of the associated lot/batch. The sample, as received, was homogenized before subsamples were drawn for specific analyses. This report is supplemental to any other reports with the same analytic sample number.



ND = Not Detected NE = Not Examined Unk = Unknown Analytical Methods Used Cannabinoids: HPLC-UV Microbial: Plate Counting Terpenes: HS-GC-FID Solvents: HS-GC-MS Trace Residue: UHPLC-MSMS Water Activity: HYGROMER® Page 2 of 4







Cannabis Analytics and Research Specialists

WSLCB License # 0003 | 14797 NE 95th St, Redmond, WA 98052 | (206) 743-8843 | info@conflabs.com Certified For: Cannabinoids | Microbiologicals | Mycotoxins | Foreign Matter | Moisture | Terpenes | Residual Solvents | Pesticides

Chemical Residue Screen

Official Test Results for Laboratory Sample # 7050883

Origination: Rainier Valley Hemp Company **UBI#:** Inventory #: 20200512RB002

Strain: CBD Powder **QA #:** 20200512RB002 License #:

Type: Isolate Harvest Date: Unknown

Address: 732 14th AVE NE **Date of Receipt:** 2020-05-12 Approved By: N. Mosely, CEO

> **Date of Testing:** 2020-05-15 Seattle, WA 98122 S. Stevens, LDR



Chemical Residue Screen - Test Report

Cannabis samples were homogenized and extracted using a custom protocol. Instrumental analysis was performed with UHPLC-MS/MS (tandem quadrupole). Target compounds were identified by matching to Certified Reference Materials. Ion-selective detection (multiple reaction monitoring, or MRM) was used to ensure that precursor and product ions of the correct masses co-eluted and were observed in ratios matching those for the reference materials.



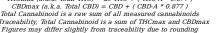
Dozens of compounds representing many different classes of fungicides, herbicides, and plant growth regulators were screened for. This document lists all analytes detected in the Chemical Residue Screen.

Findings

Analyte Name	CAS#	Amount In Sample	PASS/FAIL	WA State Action Level	Analyte Name	CAS#	Amount In Sample	PASS/FAIL	WA State Action Level
(sum) Spinosads	NA	NOT DETECTED	PASS	0.20 ppm	Dichlorvos	62-73-7	NOT DETECTED	PASS	0.10 ppm
(sum) Permethrins	NA	NOT DETECTED	PASS	0.20 ppm	Dimethoate	60-51-5	NOT DETECTED	PASS	0.20 ppm
Abamectin B1a	71751-41-2	NOT DETECTED	PASS	0.50 ppm	Ethoprophos	13194-48-4	NOT DETECTED	PASS	0.20 ppm
Acephate	30560-19-1	NOT DETECTED	PASS	0.40 ppm	Etofenprox	80844-07-1	NOT DETECTED	PASS	0.40 ppm
Acetamiprid	135410-20-7	NOT DETECTED	PASS	0.20 ppm	Etoxazole	153233-91-1	NOT DETECTED	PASS	0.20 ppm
Aldicarb	116-06-3	NOT DETECTED	PASS	0.40 ppm	Fenoxycarb	72490-01-8	NOT DETECTED	PASS	0.20 ppm
Azoxystrobin	131860-33-8	NOT DETECTED	PASS	0.20 ppm	Fenpyroximate	134098-61-6	NOT DETECTED	PASS	0.40 ppm
Bifenazate	149877-41-8	NOT DETECTED	PASS	0.20 ppm	Fipronil	120068-37-3	NOT DETECTED	PASS	0.40 ppm
Bifenthrin	82657-04-3	NOT DETECTED	PASS	0.20 ppm	Flonicamid	158062-67-0	NOT DETECTED	PASS	1.00 ppm
Boscalid	188425-85-6	NOT DETECTED	PASS	0.40 ppm	Fludioxonil	131341-86-1	NOT DETECTED	PASS	0.40 ppm
Carbaryl	63-25-2	NOT DETECTED	PASS	0.20 ppm	Hexythiazox	78587-05-0	NOT DETECTED	PASS	1.00 ppm
Carbofuran	1563-66-2	NOT DETECTED	PASS	0.20 ppm	Imazalil	35554-44-0	NOT DETECTED	PASS	0.20 ppm
Chlorantraniliprole	500008-45-7	NOT DETECTED	PASS	0.20 ppm	Imidacloprid	138261-41-3	NOT DETECTED	PASS	0.40 ppm
Chlormequat	7003-89-6	NOT DETECTED	PASS	0.10 ppm	Kresoxim-methyl	143390-89-0	NOT DETECTED	PASS	0.40 ppm
cis-Permethrin	52645-53-1	NOT DETECTED	PASS	0.20 ppm	Malathion	121-75-5	NOT DETECTED	PASS	0.20 ppm
Clofentezine	74115-24-5	NOT DETECTED	PASS	0.20 ppm	Metalaxyl	57837-19-1	NOT DETECTED	PASS	0.20 ppm
Daminozide	1596-84-5	NOT DETECTED	PASS	1.00 ppm	Methiocarb	2032-65-7	NOT DETECTED	PASS	0.20 ppm
Diazinon	333-41-5	NOT DETECTED	PASS	0.20 ppm	Methomyl	16752-77-5	NOT DETECTED	PASS	0.40 ppm

^{*} Greater than lower limit of detection (>LLOD) and less than lower limit of quantification (<LLOQ). Applies to instances when the analyte has been detected and positively identified, but the concentration is lower than we can accurately quantify. Specifically, signal to noise ratio greater than 3 and signal less than calibration. LLOD is ~0.001 ppm for most analytes, LLOO is ~0.01 for most analytes. Number shown is lower end of calibration (LLOQ).

These testing results are certified by scientific examination of a single sample provided by the Producer/Processor. Confidence Analytics and its agents did not observe or participate in the sample selection process, and cannot confirm the authenticity of the sample or its representativeness of the associated lot/batch. The sample, as received, was homogenized before subsamples were drawn for specific analyses. This report is supplemental to any other reports with the same analytic sample number.



ND = Not DetectedNE = NotExamined Unk = Unknown

Analytical Methods Used Cannabinoids: HPLC-UV Microbial: Plate Counting Terpenes: HS-GC-FID Solvents: HS-GC-MS

Trace Residue: UHPLC-MSMS Water Activity: HYGROMER® Page 3 of 4





^{**} Greater than upper limit of quantification (>ULOQ). Applies to instances when the analyte concentration in the sample is greater than we can accurately measure without additional testing. Number shown is upper end of calibration (ULOQ).



Cannabis Analytics and Research Specialists

WSLCB License # 0003 | 14797 NE 95th St, Redmond, WA 98052 | (206) 743-8843 | info@conflabs.com Certified For: Cannabinoids | Microbiologicals | Mycotoxins | Foreign Matter | Moisture | Terpenes | Residual Solvents | Pesticides

Chemical Residue Screen

Official Test Results for Laboratory Sample # 7050883

Origination: Rainier Valley Hemp Company UBI #: Inventory #: 20200512RB002

Strain: CBD Powder **License #: QA #:** 20200512RB002

Type: Isolate Harvest Date: Unknown

Address: 732 14th AVE NE Date of Receipt: 2020-05-12 Approved By: N. Mosely, CEO

Seattle, WA 98122 Date of Testing: 2020-05-15 S. Stevens, LDR



Chemical Residue Screen - Test Report

Cannabis samples were homogenized and extracted using a custom protocol. Instrumental analysis was performed with UHPLC-MS/MS (tandem quadrupole). Target compounds were identified by matching to Certified Reference Materials. Ion-selective detection (multiple reaction monitoring, or MRM) was used to ensure that precursor and product ions of the correct masses co-eluted and were observed in ratios matching those for the reference materials.



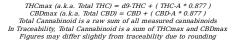
Dozens of compounds representing many different classes of fungicides, herbicides, and plant growth regulators were screened for. This document lists all analytes detected in the Chemical Residue Screen.

Findings

Analyte Name	CAS#	Amount In Sample	PASS/FAIL	WA State Action Level
Myclobutanil	88671-89-0	NOT DETECTED	PASS	0.20 ppm
Naled	300-76-5	NOT DETECTED	PASS	0.50 ppm
Oxamyl	23135-22-0	NOT DETECTED	PASS	1.00 ppm
Paclobutrazol	76738-62-0	NOT DETECTED	PASS	0.40 ppm
Phosemet (Imidan)	732-11-6	NOT DETECTED	PASS	0.20 ppm
Piperonyl Butoxide	51-03-6	NOT DETECTED	PASS	2.00 ppm
Prallethrin	23031-36-9	NOT DETECTED	PASS	0.20 ppm
Propiconazole	60207-90-1	NOT DETECTED	PASS	0.40 ppm
Propoxur	114-26-1	NOT DETECTED	PASS	0.20 ppm
Pyrethrin I	8003-34-7	NOT DETECTED	PASS	1.00 ppm
Pyridaben	96489-71-3	NOT DETECTED	PASS	0.20 ppm
Spinosad A	168316-95-8	NOT DETECTED	PASS	0.20 ppm
Spinosad D	168316-95-9	NOT DETECTED	PASS	0.20 ppm
Spiromesifen	283594-90-1	NOT DETECTED	PASS	0.20 ppm
Spirotetramat	203313-25-1	NOT DETECTED	PASS	0.20 ppm
Spiroxamine	118134-30-8	NOT DETECTED	PASS	0.40 ppm
Tebuconazole	80443-41-0	NOT DETECTED	PASS	0.40 ppm
Thiacloprid	111988-49-9	NOT DETECTED	PASS	0.20 ppm

Analyte Name	CAS#	Amount In Sample	PASS/FAIL	WA State Action Level
Thiamethoxam	153719-23-4	NOT DETECTED	PASS	0.20 ppm
trans-Permethrin	52645-53-2	NOT DETECTED	PASS	0.20 ppm
Trifloxystrobin	141517-21-7	NOT DETECTED	PASS	0.20 ppm
Uniconazole	83657-22-1	NOT DETECTED	PASS	0.10 ppm

These testing results are certified by scientific examination of a single sample provided by the Producer/Processor. Confidence Analytics and its agents did not observe or participate in the sample selection process, and cannot confirm the authenticity of the sample or its representativeness of the associated lot/batch. The sample, as received, was homogenized before subsamples were drawn for specific analyses. This report is supplemental to any other reports with the same analytic sample number.



ND = Not Detected NE = Not Examined Unk = Unknown Analytical Methods Used Cannabinoids: HPLC-UV Microbial: Plate Counting Terpenes: HS-GC-FID Solvents: HS-GC-MS Trace Residue: UHPLC-MSMS Water Activity: HYGROMER® Page 4 of 4





^{*} Greater than lower limit of detection (>LLOD) and less than lower limit of quantification (<LLOQ). Applies to instances when the analyte has been detected and positively identified, but the concentration is lower than we can accurately quantify. Specifically: signal to noise ratio greater than 3 and signal less than calibration. LLOD is ~0.010 ppm for most analytes, LLOQ is ~0.01 fpm nost analytes. Number shown is lower end of calibration (LLOQ).

^{**} Greater than upper limit of quantification (>ULOQ). Applies to instances when the analyte concentration in the sample is greater than we can accurately measure without additional testing. Number shown is upper end of calibration (ULOQ).